



2018 Leander ISD Graduation Ceremony Information Packet

Welcome to H-E-B Center at Cedar Park and congratulations on this momentous occasion! We are excited to share one of the greatest days in a young person's life with you, your families, friends and relatives. This packet contains important information that will help make this experience smooth and memorable.

School	DATE	DOORS OPEN	START TIME	END TIME
Vista Ridge High School	Friday, June 8, 2018	11:00 AM	12:00 PM	2:00 PM
Cedar Park High School	Friday, June 8, 2018	3:00 PM	4:00 PM	6:00 PM
Vandegrift High School	Friday, June 8, 2018	7:00 PM	8:00 PM	10:00 PM
Leander High School	Saturday, June 9, 2018	7:00 AM	8:00 AM	10:00 AM
Rouse High School	Saturday, June 9, 2018	11:00 AM	12:00 PM	2:00 PM

Directions

East Austin

- Take IH 35 North
- Exit onto 183A Toll Road North
- Exit at Scottsdale Drive
- Proceed in the left lane
- Take the first U-turn

West Austin

- Take FM 620 North
- Turn left onto Highway 183
 North
- Continue North on 183A Toll Road
- Exit at Scottsdale Drive
- Proceed in the left lane
- Take the first U-turn
- Enter on the right

South Austin

- Take Mopac/Loop 1 North
- Exit onto Highway 183 North
- Continue North on 183A Toll Road
- Exit at Scottsdale Drive
- Proceed in the left lane
- Take the first U-turn
- Enter on the right



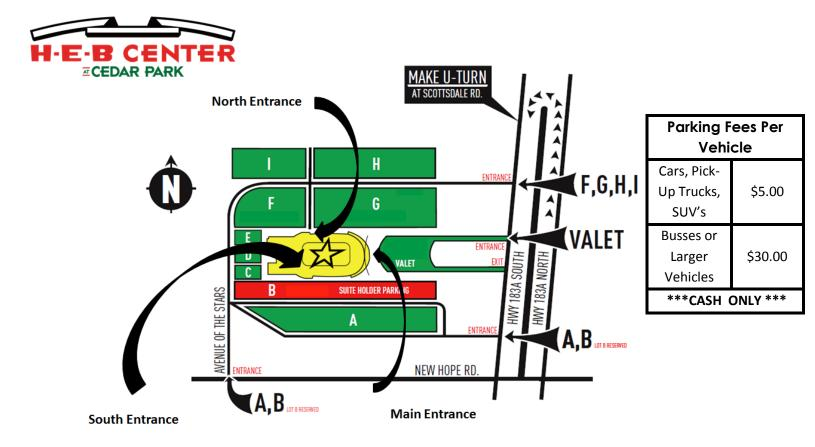
Georgetown

- Take IH 35 South to Exit 256 toward Cedar Park
- Turn right and continue
 West on FM 1431
- Turn right onto North 183A
 Frontage Road
- Turn left onto New Hope Drive
- Turn right onto Avenue of the Stars

Round Rock


- Take IH 35 South to Exit
 250B
- Merge onto State Highway
 45 West
- Exit onto 183A Toll Road
 North
- Exit at Scottsdale Drive
- Proceed in the left lane
- Take the first U-turn
- Enter on the right

Parking



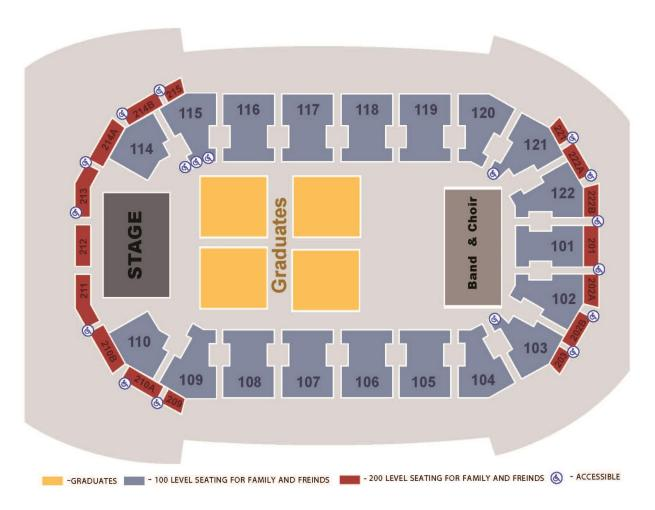
Meeting Your Graduate after the Ceremony

Please do your best to plan ahead for a post-ceremony meet-up location with your graduate at one of the following locations outside our east/main entrance closest to 183A toll road, after the ceremony:



Handicap Parking, Wheelchair Access, and ADA Seating

- Handicap parking spaces are located closest to the building in Lots B, F & G.
 - o Please refer to the diagram above for specific lot locations and entry information



ADA seating

- The accessible seating is labeled on the above seating map, sections 203 222 seen in red are on our loge level, the 2nd level.
- All entrances have ADA accommodations. Both north and south entrances have elevator access to the 2nd floor in the respective lobbies. The east entrance has an elevator southeast (to the left) of the entrance as you enter the building.
- o ADA seating is limited, so please arrive early should someone in your party require accessible seating.
- Wheelchair Service, Hearing Assistance, and additional Assistance
 - Please visit the Guest Services Desk behind section 121 on the concourse to secure a wheel chair escort or listening device. Please note both are first come first served and wheelchairs by not be kept during the ceremony. Wheelchair escorts will take you to and from your seating.
- ASL Interpreters
 - Each ceremony will have one (1) ASL interpreter that will be shown on the Jumbo-Tron for the duration of the ceremony.

Flowers

The H-E-B floral team will be on site selling flowers throughout all LISD graduations on the concourse of H-E-B Center

*Please note that we allow you to bring in your own flowers, as long as there is no glass container included

Do's and Don'ts

Security:

- Please expect to go through a standard security screen upon entering H-E-B Center at Cedar Park. The screening process includes a bag check (Bags larger than 14"x14" + backpacks are <u>NOT</u> permitted) and metal detection with walk-through magnetometers and hand-held wands.
 - Anyone refusing to participate in the security screening will not permitted to enter the facility
 - o If you are unable to go through a magnetometer, please let a security guard know and they will accommodate

Prohibited Items (Including, and not limited to):

- Weapons (knives, guns, pepper spray, fireworks, etc.)
- Noisemakers (air horns, whistles, rattlers, cowbells, thunder sticks and any other item that could distract others)
- Banners and/or flags
 - O Signs are limited to a poster board size, 20x22 the sign must not obstruct the view of the stage for other guests
- Balloons (helium, mylar, latex, etc.)
- Coolers
- Electronic Cigarettes
- Outside food and beverage
- Tripods, monopods, and selfie sticks
- Umbrellas larger than 12" in length
- If you have specific questions regarding items that may or may not be allowed, please contact H-E-B Center at Cedar Park Security by email at events@hebcenter.com

Seating:

- Guests will not be allowed to save seats. Please wait until your entire group is present before proceeding to sit down.
- Please move to the middle of the row you choose to allow room for other guests
- Ushers will assist as needed
- Sitting in aisles is not permitted per the Cedar Park Fire Department
- Moving furniture on the Loge level is not permitted

Food and Beverage:

 RS3 will be operating several concession stands that offer a wide variety of food and beverages available for purchase. For specific food offerings please visit our website www.hebcenter.com

Smoking:

- There is NO smoking inside the H-E-B Center at Cedar Park
- Designated smoking areas are on the north and south loge balconies and the Bud Light Lounge patio

Strollers and Baby Carriers:

All strollers and baby carriers must be checked in at the Guest Services desk behind Section 121

First Aid:

- H-E-B Center at Cedar Park's first aid station is located behind Section 109 in the south entrance lobby
- See an H-E-B Center at Cedar Park Guest Services or Security representative for additional assistance

Photography and Video:

- Photography and video are permitted during the ceremony, please note all camera bags will be searched upon entry
- Tripods, monopods, and selfie sticks are prohibited
- Remember to charge all batteries before coming to the ceremony, as there will be no place to plug in chargers

Cell Phones:

 Cell phones and other mobile devices can be very distracting and must be kept in silent or vibrate mode during the ceremony

Guest Services

- The Guest Services desk is a great place to find out information, including help regarding lost guests in your party, hearing assistance devices, wheelchair services, and information about future events
- You can find the Guest Services desk behind Section 121 on the main concourse